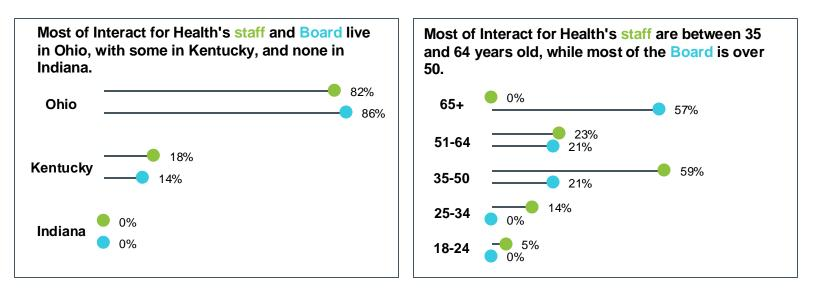
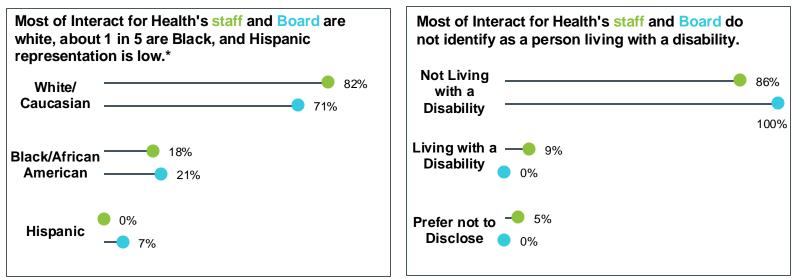
## Interact for Health Staff and Board Demographics 2024

Interact for Health is committed to ensuring everyone in our region has a just opportunity to live their healthiest lives. We understand that diverse perspectives are shaped by many factors, such as race, gender, socioeconomic status, and more.

To advance health justice, we share data on our leadership and staff demographics, aligning with our values of transparency and accountability. As part of our grantmaking, we also request demographic data from applicants. This ongoing journey reflects our commitment to equity in all areas, including hiring and vendor selection.

The data below are from a 2024 self-reported, anonymous survey of our staff and board, with respondents able to select multiple options.





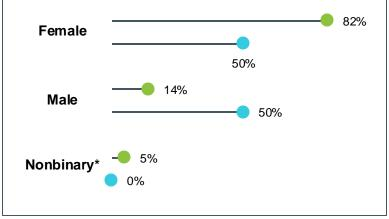
\*Survey options provided but not represented include Asian/Asian American, Middle Eastern/North African, Multi-racial or Multi-ethnic, Native American/American Indian/Alaska Native/Indigenous, Native Hawaiian/Pacific Islander, Prefer not to disclose, and Prefer to self-describe

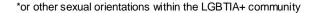
Hawaiian/Pacific Islander, Prefer not to disclose, and Prefer to self-describe.

INTERACT FOR HEALTH While most of Interact for Health's staff and Board identify as straight, over a quarter of staff identify as gay, lesbian, or bisexual.

## Heterosexual/ Straight Gay, Lesbian, or Bisexual\* 0% Prefer not to 0% Disclose 73% 73% 93%

While most of Interact for Health's staff is female, the Board is split evenly between male and female.





\* Gender nonbinary/Genderqueer/Gender non-conforming

